

GRID = 12" x 12"

PROPRIETARY AND CONFIDENTIAL

THE INFORMATION CONTAINED IN THIS DRAWING IS THE SOLE PROPERTY OF INTECH TRAILERS. ANY REPRODUCTION IN PART OR AS A WHOLE WITHOUT THE WRITTEN PERMISSION OF INTECH TRAILERS IS. PROHIBITED.

	NAME	DATE			
DRAWN	NjM	5/12/16	r		
CHECKED					
FNG APPR					

ALL DIMENSIONS ARE IN INCHES AND ARE NOMINAL. DIMENSIONS ON ACTUAL TRAILER MAY VARY FROM WHAT IS SHOWN ON PRINT BASED ON ACTUAL FRAMING AND TRAILER STRUCTURE. UNLESS NOTED AS CRITICAL TEMPLATE
BTA8.5x22TA
FLOORPLAN

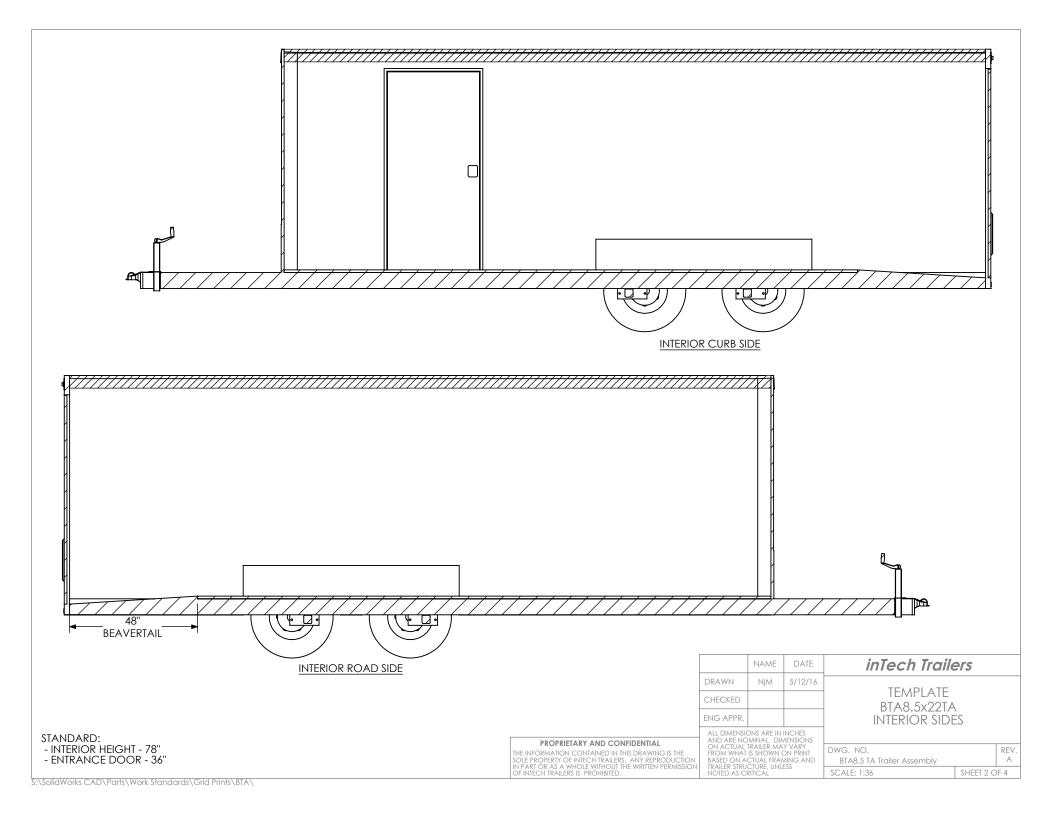
DWG, NO.

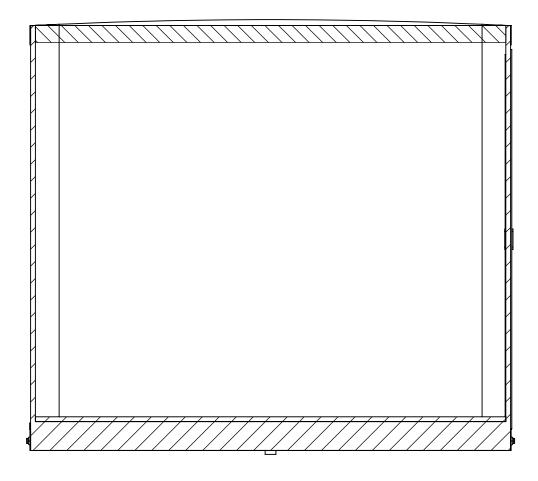
BTA8.5 TA Trailer Assembly

SCALE: 1:34

REV.
A

SHEET 1 OF 4





## INTERIOR FRONT

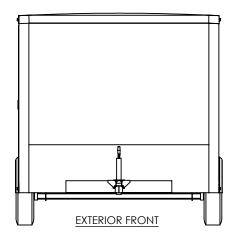
	NAME	DATE
DRAWN	NjM	5/12/16
CHECKED		
ENG APPR.		

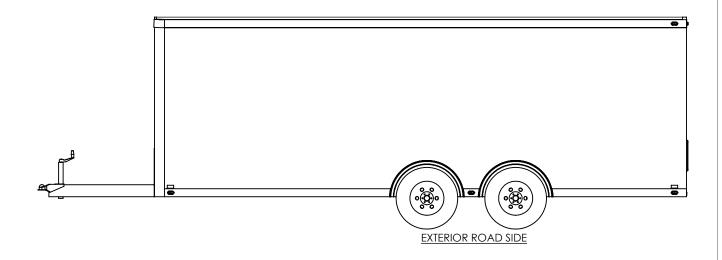
ALL DIMENSIONS ARE IN INCHES AND ARE NOMINAL, DIMENSIONS ON ACTUAL TRAILER MAY VARY FROM WHAT IS SHOWN ON PRINT BASED ON ACTUAL FRAMING AND TRAILER STRUCTURE, UNLESS NOTED AS CRITICAL


## inTech Trailers TEMPLATE BTA8.5x22TA INTERIOR FRONT

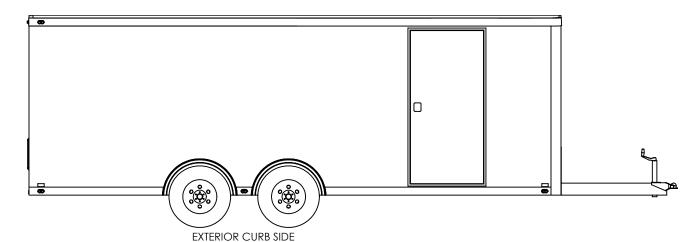
DWG. NO. REV BTA8.5 TA Trailer Assembly SCALE: 1:20 SHEET 3 OF 4

THE INFORMATION CONTAINED IN THIS DRAWING IS THE SOLE PROPERTY OF INTECH TRAILERS. ANY REPRODUCTION IN PART OR AS A WHOLE WITHOUT THE WRITTEN PERMISSION OF INTECH TRAILERS IS PROHIBITED.









PROPRIETARY AND CONFIDENTIAL

THE INFORMATION CONTAINED IN THIS DRAWING IS THE SOLE PROPERTY OF INTECH TRAILERS. ANY REPRODUCTION IN PART OR AS A WHOLE WITHOUT THE WRITTEN PERMISSION OF INTECH TRAILERS IS PROHIBITED.

NAME DATE

DRAWN NjM 5/12/16

CHECKED

ENG APPR.

ALL DIMENSIONS ARE IN INCHES AND ARE NOMINAL. DIMENSIONS ON ACTUAL TRAILER MAY VARY FROM WHAT IS SHOWN ON PRINT BASED ON ACTUAL FRAMING AND TRAILER STRUCTURE. UNLESS NOTED AS CRITICAL

## inTech Trailers TEMPLATE

BTA8.5x22TA EXTERIOR SIDES

 DWG. NO.
 BTA8.5 TA Trailer Assembly
 A

 SCALE: 1:48
 SHEET 4 OF 4