

PROPRIETARY AND CONFIDENTIAL

THE INFORMATION CONTAINED IN THIS DRAWING IS THE SOLE PROPERTY OF INTECH TRAILERS. ANY REPRODUCTION IN PART OR AS A WHOLE WITHOUT THE WRITTEN PERMISSION OF INTECH TRAILERS IS PROHIBITED.

NAME DATE DRAWN NjM 5/18/16 CHECKED ENG APPR.

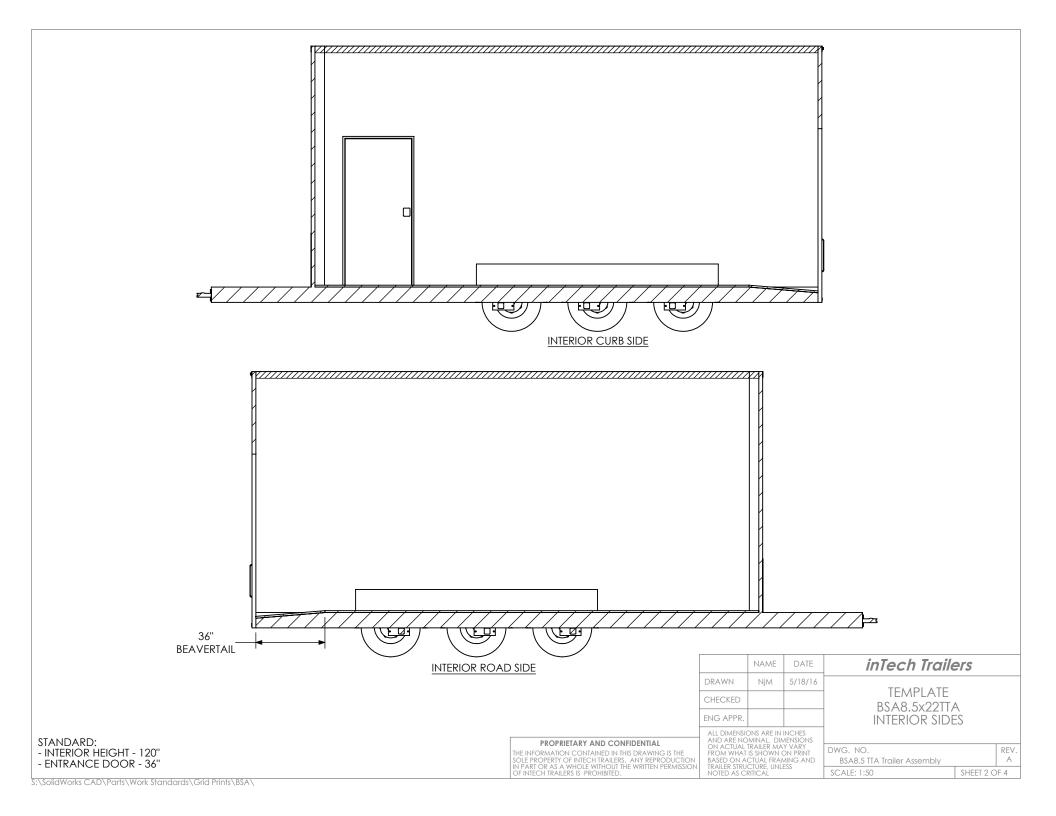
TEMPLATE BSA8.5x22TTA FLOORPLAN


inTech Trailers

ALL DIMENSIONS ARE IN INCHES AND ARE NOMINAL. DIMENSIONS ON ACTUAL TRAILER MAY VARY FROM WHAT IS SHOWN ON PRINT BASED ON ACTUAL FRAMING AND TRAILER STRUCTURE. UNLESS NOTED AS CRITICAL

DWG. NO. REV BSA8.5 TTA Trailer Assembly SCALE: 1:36 SHEET 1 OF 4

GRID = 12" x 12"





INTERIOR FRONT

PROPRIETARY AND CONFIDENTIAL

THE INFORMATION CONTAINED IN THIS DRAWING IS THE SOLE PROPERTY OF INTECH TRAILERS. ANY REPRODUCTION IN PART OR AS A WHOLE WITHOUT THE WRITTEN PERMISSION OF INTECH TRAILERS IS PROHIBITED.

NAME DATE DRAWN NJM 5/18/16 CHECKED ENG APPR.

ALL DIMENSIONS ARE IN INCHES AND ARE NOMINAL, DIMENSIONS ON ACTUAL TRAILER MAY VARY FROM WHAT IS SHOWN ON PRINT BASED ON ACTUAL FRAMING AND TRAILER STRUCTURE, UNLESS NOTED AS CRITICAL

inTech Trailers

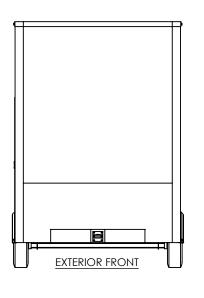
TEMPLATE BSA8.5x22TTA INTERIOR FRONT

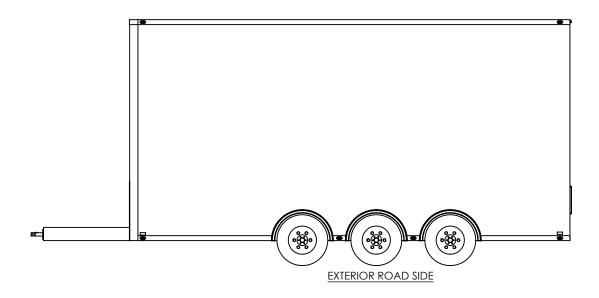
DWG. NO.

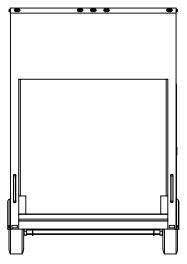
BSA8.5 TTA Trailer Assembly

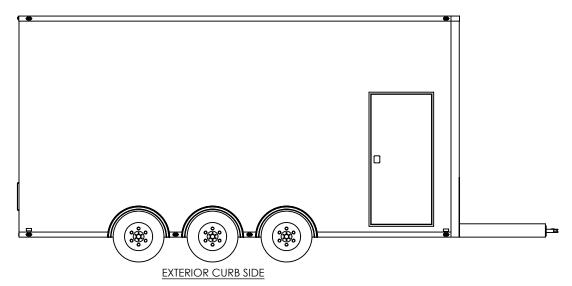
SCALE: 1:25

SHEET 3 OF 4









EXTERIOR REAR RAMP DOOR STANDARD SIZE 90"W x 84"H

PROPRIETARY AND CONFIDENTIAL

THE INFORMATION CONTAINED IN THIS DRAWING IS THE SOLE PROPERTY OF INTECH TRAILERS. ANY REPRODUCTION IN PART OR AS A WHOLE WITHOUT THE WRITTEN PERMISSION OF INTECH TRAILERS IS PROHIBITED.

	NAME	DATE	
DRAWN	NjM	5/18/16	r
CHECKED			
ENG APPR.			

ALL DIMENSIONS ARE IN INCHES AND ARE NOMINAL. DIMENSIONS ON ACTUAL TRAILER MAY VARY FROM WHAT IS SHOWN ON PRINT BASED ON ACTUAL FRAMING AND TRAILER STRUCTURE. UNLESS NOTED AS CRITICAL

INTech Trailers TEMPLATE BSA8.5x22TTA EXTERIOR SIDES

DWG. NO.

BSA8.5 TTA Trailer Assembly

SCALE: 1:58

REV.
A

SCALE: 4 OF 4