

PROPRIETARY AND CONFIDENTIAL

NAME DATE DRAWN NjM 5/27/16 CHECKED ENG APPR.

THE INFORMATION CONTAINED IN THIS DRAWING IS THE SOLE PROPERTY OF INTECH TRAILERS. ANY REPRODUCTION IN PART OR AS A WHOLE WITHOUT THE WRITTEN PERMISSION OF INTECH TRAILERS IS PROHIBITED.

ALL DIMENSIONS ARE IN INCHES AND ARE NOMINAL. DIMENSIONS ON ACTUAL TRAILER MAY VARY FROM WHAT IS SHOWN ON PRINT BASED ON ACTUAL FRAMING AND TRAILER STRUCTURE. UNLESS NOTED AS CRITICAL

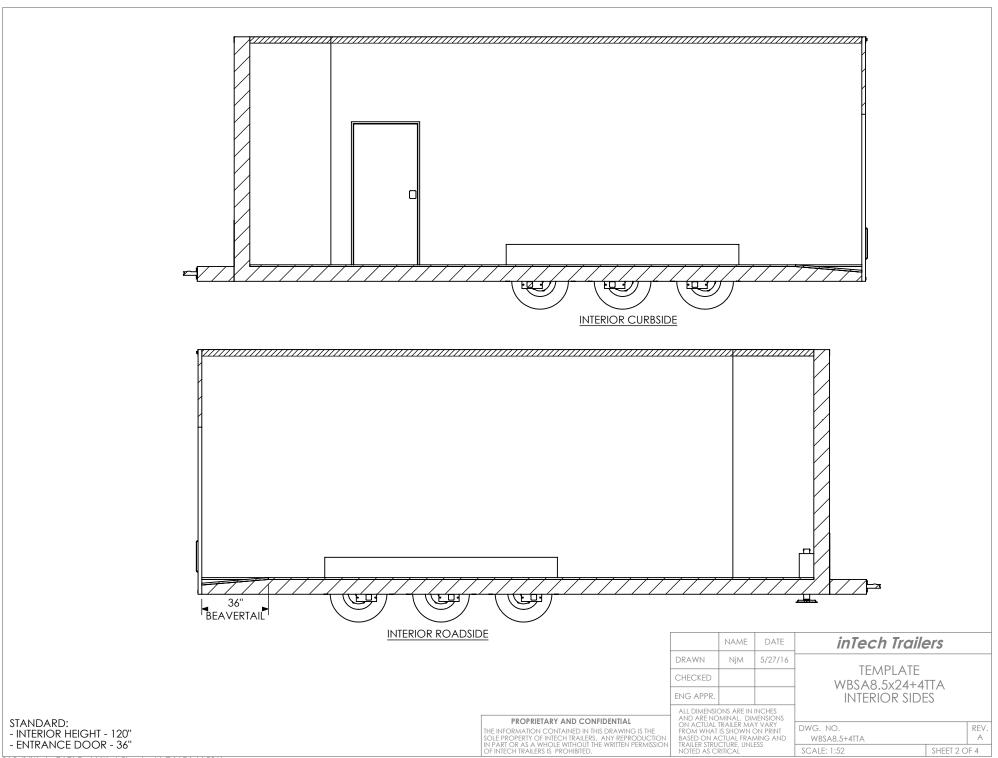
## TEMPLATE WBSA8.5x24+4TTA FLOORPLAN

inTech Trailers

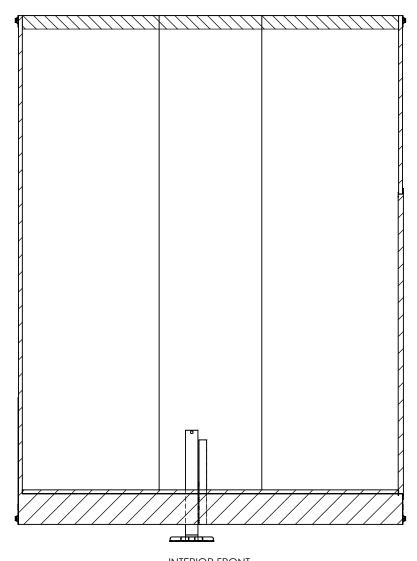
DWG. NO. REV WBSA8.5+4TTA SCALE: 1:40 SHEET 1 OF 4

GRID = 12" x 12"

S:\SolidWorks CAD\Parts\Work Standards\Grid Prints\BSA\



S:\SolidWorks CAD\Parts\Work Standards\Grid Prints\BSA\



### INTERIOR FRONT

#### PROPRIETARY AND CONFIDENTIAL

THE INFORMATION CONTAINED IN THIS DRAWING IS THE SOLE PROPERTY OF INTECH TRAILERS. ANY REPRODUCTION IN PART OR AS A WHOLE WITHOUT THE WRITTEN PERMISSION OF INTECH TRAILERS IS PROHIBITED.

# NAME DATE DRAWN NJM 5/27/16 CHECKED ENG APPR.

ALL DIMENSIONS ARE IN INCHES AND ARE NOMINAL, DIMENSIONS ON ACTUAL TRAILER MAY VARY FROM WHAT IS SHOWN ON PRINT BASED ON ACTUAL FRAMING AND TRAILER STRUCTURE, UNLESS NOTED AS CRITICAL

### inTech Trailers

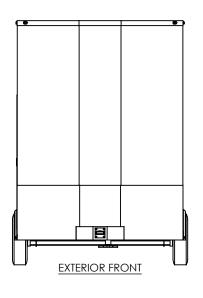
TEMPLATE WBSA8.5x24+4TTA INTERIOR FRONT

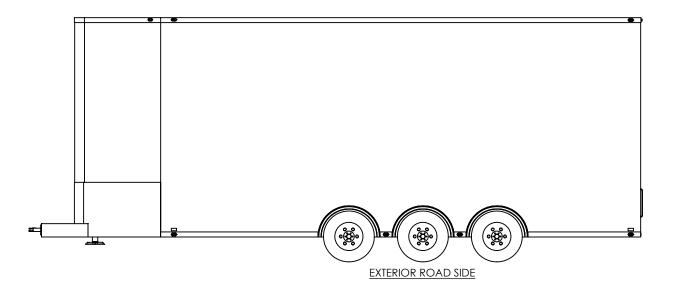
DWG, NO.

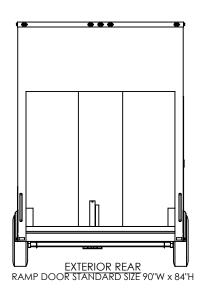
WBSA8.5+4TTA

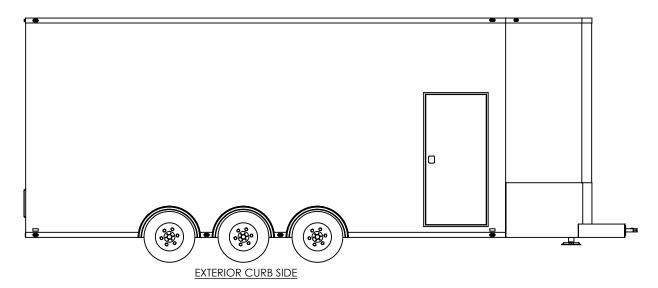
\$CALE: 1:25

REV.
A









#### PROPRIETARY AND CONFIDENTIAL

THE INFORMATION CONTAINED IN THIS DRAWING IS THE SOLE PROPERTY OF INTECH TRAILERS. ANY REPRODUCTION IN PART OR AS A WHOLE WITHOUT THE WRITTEN PERMISSION OF INTECH TRAILERS IS PROHIBITED.

	NAME	DATE	
DRAWN	NjM	5/27/16	Г
CHECKED			
FNG APPR			

ALL DIMENSIONS ARE IN INCHES AND ARE NOMINAL, DIMENSIONS ON ACTUAL TRAILER MAY VARY FROM WHAT IS SHOWN ON PRINT BASED ON ACTUAL FRAMING AND TRAILER STRUCTURE, UNLESS NOTED AS CRITICAL

## INTech Trailers TEMPLATE WBSA8.5x24+4TTA EXTERIOR

 DWG. NO.
 REV.

 WBSA8.5+4TTA
 A

 SCALE: 1:58
 SHEET 4 OF 4