

PROPRIETARY AND CONFIDENTIAL

THE INFORMATION CONTAINED IN THIS DRAWING IS THE SOLE PROPERTY OF INTECH TRAILERS. ANY REPRODUCTION IN PART OR AS A WHOLE WITHOUT THE WRITTEN PERMISSION OF INTECH TRAILERS IS PROHIBITED.

NAME DATE DRAWN NjM 5/18/16 CHECKED

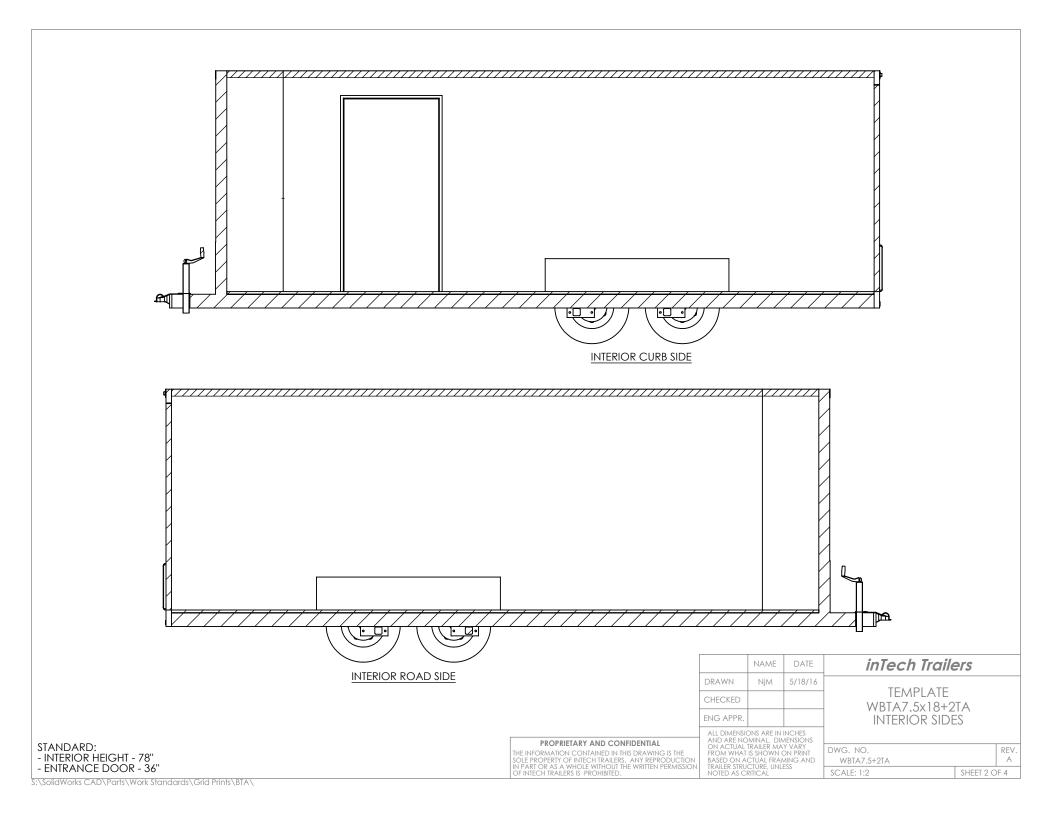
ENG APPR.

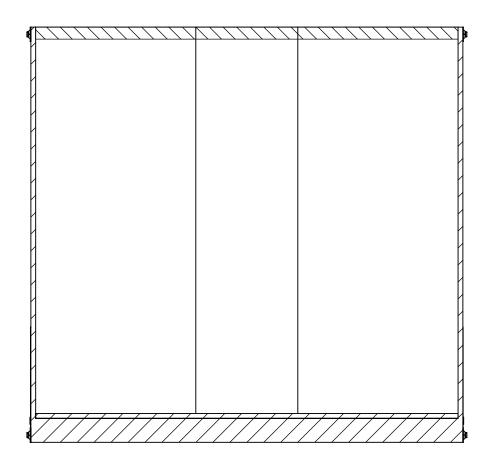
ALL DIMENSIONS ARE IN INCHES AND ARE NOMINAL. DIMENSIONS ON ACTUAL TRAILER MAY VARY FROM WHAT IS SHOWN ON PRINT BASED ON ACTUAL FRAMING AND TRAILER STRUCTURE. UNLESS NOTED AS CRITICAL

inTech Trailers TEMPLATE WBTA7.5x18+2TA FLOORPLAN

DWG. NO. REV WBTA7.5+2TA SCALE: 1:32 SHEET 1 OF 4

GRID = 12" x 12"





INTERIOR FRONT

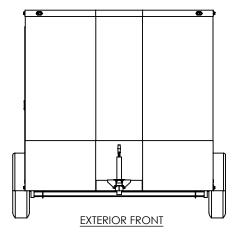
	NAME	DATE
DRAWN	NjM	5/18/16
CHECKED		
ENG APPR.		

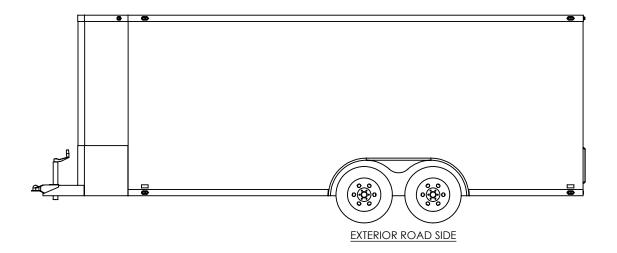
ALL DIMENSIONS ARE IN INCHES AND ARE NOMINAL, DIMENSIONS ON ACTUAL TRAILER MAY VARY FROM WHAT IS SHOWN ON PRINT BASED ON ACTUAL FRAMING AND TRAILER STRUCTURE, UNLESS NOTED AS CRITICAL

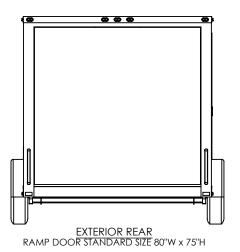
inTech Trailers TEMPLATE WBTA7.5x18+2TA INTERIOR FRONT

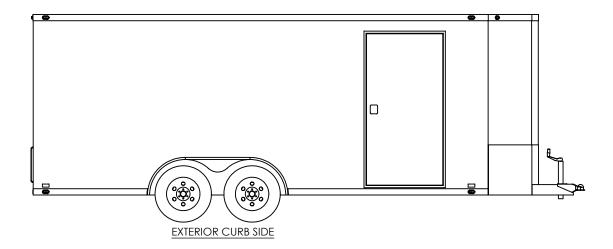
DWG. NO. REV WBTA7.5+2TA SCALE: 1:20 SHEET 3 OF 4

THE INFORMATION CONTAINED IN THIS DRAWING IS THE SOLE PROPERTY OF INTECH TRAILERS. ANY REPRODUCTION IN PART OR AS A WHOLE WITHOUT THE WRITTEN PERMISSION OF INTECH TRAILERS IS PROHIBITED.









PROPRIETARY AND CONFIDENTIAL

THE INFORMATION CONTAINED IN THIS DRAWING IS THE SOLE PROPERTY OF INTECH TRAILERS. ANY REPRODUCTION IN PART OR AS A WHOLE WITHOUT THE WRITTEN PERMISSION OF INTECH TRAILERS IS PROHIBITED.

	NAME	DATE	Г
DRAWN	NjM	5/18/16	r
CHECKED			
ENG APPR.			

ALL DIMENSIONS ARE IN INCHES AND ARE NOMINAL. DIMENSIONS ON ACTUAL TRAILER MAY VARY FROM WHAT IS SHOWN ON PRINT BASED ON ACTUAL FRAMING AND TRAILER STRUCTURE. UNLESS NOTED AS CRITICAL inTech Trailers

TEMPLATE
WBTA7.5x18+2TA
EXTERIOR SIDES

DWG. NO.

WBTA7.5+2TA

SCALE: 1:46

REV.
A

SHEET 4 OF 4