

### PROPRIETARY AND CONFIDENTIAL

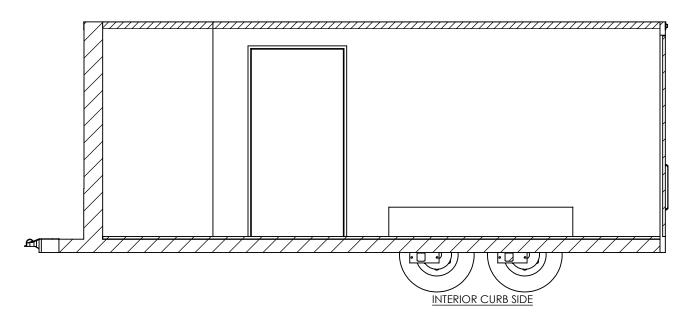
THE INFORMATION CONTINUED IN THIS DRAWING IS THE SOLE PROPERTY OF INTECH TRAILERS. ANY REPRODUCTION IN PART OR AS A WHOLE WITHOUT THE WRITTEN PERMISSION OF INTECH TRAILERS IS PROHIBITED.


	NAME	DATE	
DRAWN	NjM	5/31/16	
CHECKED			
ENG APPR.			

ALL DIMENSIONS ARE IN INCHES AND ARE NOMINAL. DIMENSIONS ON ACTUAL TRAILER MAY VARY FROM WHAT IS SHOWN ON PRINT BASED ON ACTUAL FRAMING AND TRAILER STRUCTURE. UNLESS NOTED AS CRITICAL

# TEMPLATE BTA7.5x14+4TA FLOORPLAN

DWG. NO. REV. A
SCALE: 1:28 SHEET 1 OF 4





INTERIOR ROAD SIDE

## PROPRIETARY AND CONFIDENTIAL

THE INFORMATION CONTAINED IN THIS DRAWING IS THE SOLE PROPERTY OF INTECH TRAILERS. ANY REPRODUCTION IN PART OR AS A WHOLE WITHOUT THE WRITTEN PERMISSION OF INTECH TRAILERS IS PROHIBITED.

	NAME	DATE	
DRAWN	NjM	5/31/16	
CHECKED			
ENG APPR.			

ALL DIMENSIONS ARE IN INCHES AND ARE NOMINAL. DIMENSIONS ON ACTUAL TRAILER MAY VARY FROM WHAT IS SHOWN ON PRINT BASED ON ACTUAL FRAMING AND TRAILER STRUCTURE. UNLESS NOTED AS CRITICAL

## inTech Trailers

TEMPLATE BTA7.5x14+4TA INTERIOR SIDES

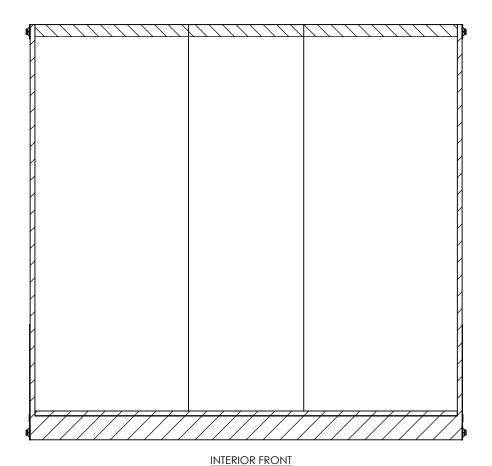
 DWG. NO.
 REV.

 WBTA7.5+4
 A

 SCALE: 1:36
 SHEET 2 OF 4

STANDARD: - INTERIOR HEIGHT - 78"

- INTERIOR HEIGHT - 76 - ENTRANCE DOOR - 36"



### PROPRIETARY AND CONFIDENTIAL

THE INFORMATION CONTAINED IN THIS DRAWING IS THE SOLE PROPERTY OF INTECH TRAILERS. ANY REPRODUCTION IN PART OR AS A WHOLE WITHOUT THE WRITTEN PERMISSION OF INTECH TRAILERS IS PROHIBITED.

## NAME DATE DRAWN NjM 5/31/16 CHECKED ENG APPR.

ALL DIMENSIONS ARE IN INCHES AND ARE NOMINAL. DIMENSIONS ON ACTUAL TRAILER MAY VARY FROM WHAT IS SHOWN ON PRINT BASED ON ACTUAL FRAMING AND TRAILER STRUCTURE. UNLESS NOTED AS CRITICAL

## INTECH Trailers TEMPLATE BTA7.5x14+4TA INTERIOR FRONT

NO.

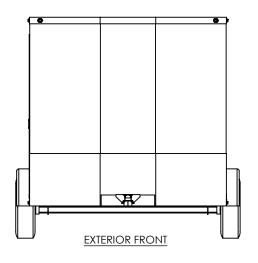
DWG. NO.

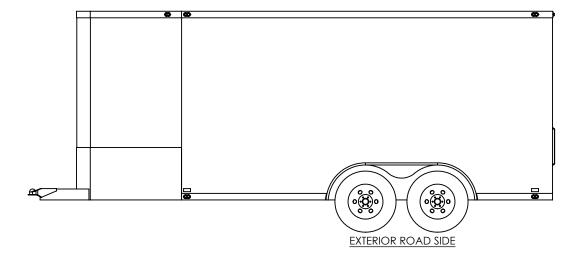
WBTA7.5+4

SCALE: 1:20

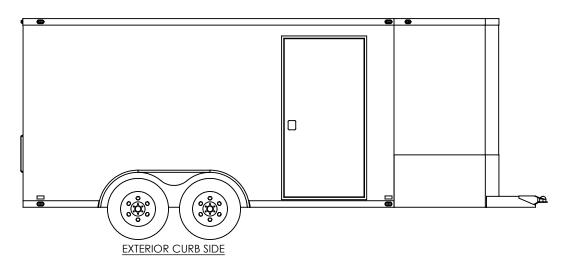
REV.
A

SHEET 3 OF 4









PROPRIETARY AND CONFIDENTIAL

THE INFORMATION CONTAINED IN THIS DRAWING IS THE SOLE PROPERTY OF INTECH TRAILERS. ANY REPRODUCTION IN PART OR AS A WHOLE WITHOUT THE WRITTEN PERMISSION OF INTECH TRAILERS IS PROHIBITED.

NAME DATE

DRAWN NjM 5/31/16

CHECKED

ENG APPR.

ALL DIMENSIONS ARE IN INCHES AND ARE NOMINAL. DIMENSIONS ON ACTUAL TRAILER MAY VARY FROM WHAT IS SHOWN ON PRINT BASED ON ACTUAL FRAMING AND TRAILER STRUCTURE. UNLESS NOTED AS CRITICAL INTech Trailers

TEMPLATE
BTA7.5x14+4TA
EXTERIOR SIDES

DWG. NO.

WBTA7.5+4

SCALE: 1:44

REV.
A