

GRID = 12" x 12"

PROPRIETARY AND CONFIDENTIAL

THE INFORMATION CONTAINED IN THIS DRAWING IS THE SOLE PROPERTY OF INTECH TRAILERS. ANY REPRODUCTION IN PART OR AS A WHOLE WITHOUT THE WRITTEN PERMISSION OF INTECH TRAILERS IS PROHIBITED.

NAME DATE
DRAWN NjM 5/12/16
CHECKED
ENG APPR.

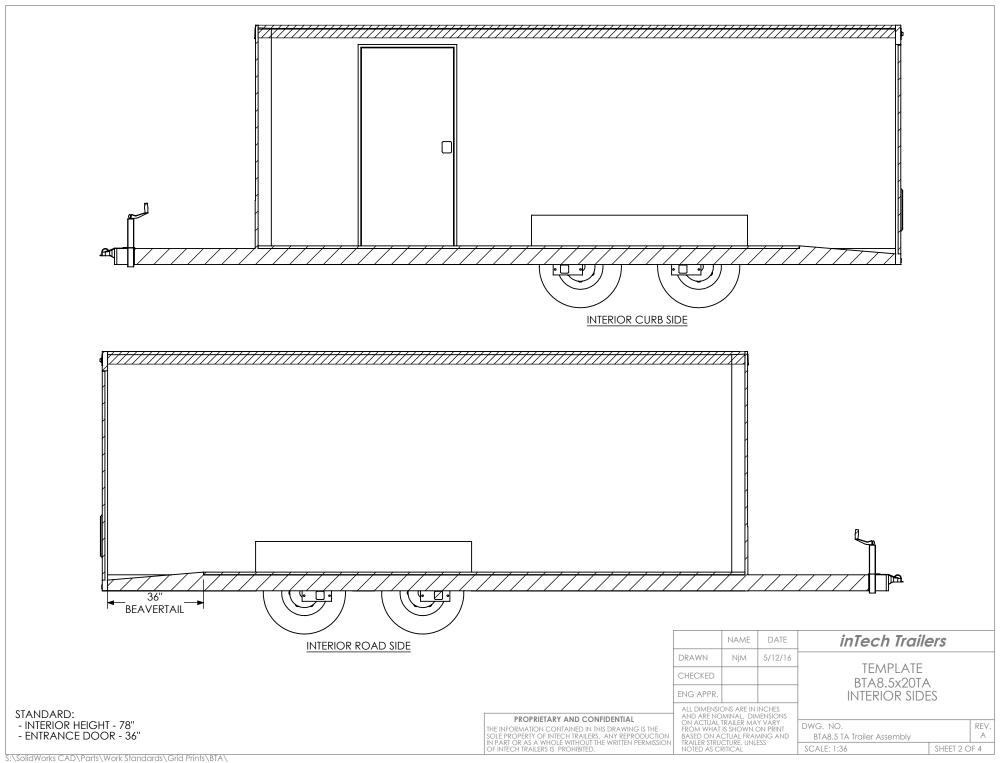
ALL DIMENSIONS ARE IN INCHES AND ARE NOMINAL. DIMENSIONS ON ACTUAL TRAILER MAY VARY FROM WHAT IS SHOWN ON PRINT BASED ON ACTUAL FRAMING AND TRAILER STRUCTURE. UNLESS NOTED AS CRITICAL TEMPLATE
BTA8.5x20TA
FLOORPLAN

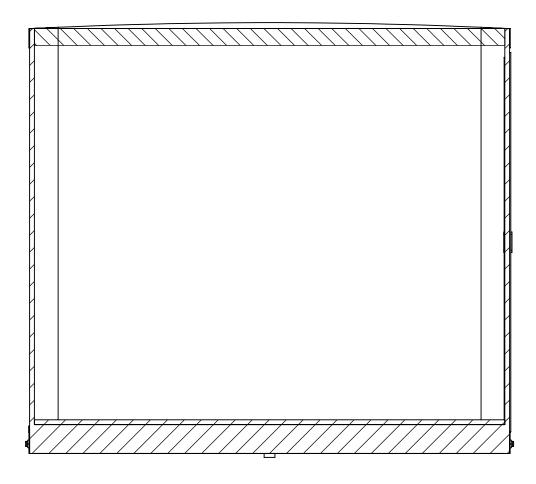
DWG. NO.

BTA8.5 TA Trailer Assembly

\$CALE: 1:32

SHEET 1 OF 4





INTERIOR FRONT

NAME DATE 5/12/16 DRAWN NjM CHECKED ENG APPR.

ALL DIMENSIONS ARE IN INCHES AND ARE NOMINAL, DIMENSIONS ON ACTUAL TRAILER MAY VARY FROM WHAT IS SHOWN ON PRINT BASED ON ACTUAL FRAMING AND TRAILER STRUCTURE, UNLESS NOTED AS CRITICAL

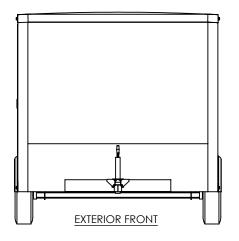
TEMPLATE BTA8.5x20TA INTERIOR FRONT

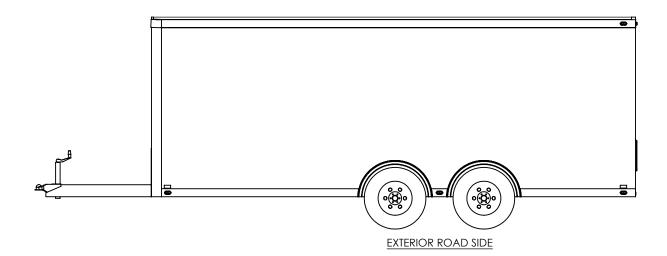
inTech Trailers

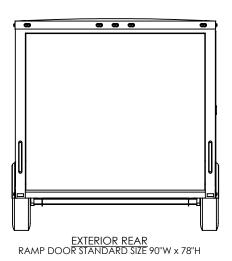
PROPRIETARY AND CONFIDENTIAL

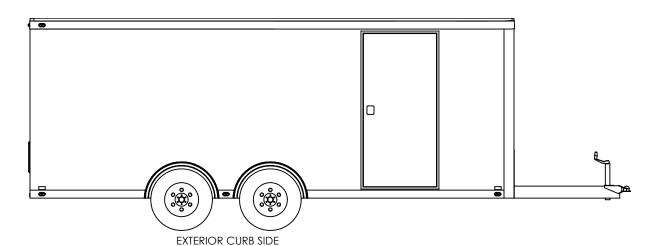
THE INFORMATION CONTAINED IN THIS DRAWING IS THE SOLE PROPERTY OF INTECH TRAILERS. ANY REPRODUCTION IN PART OR AS A WHOLE WITHOUT THE WRITTEN PERMISSION OF INTECH TRAILERS IS PROHIBITED.

DWG. NO. REV BTA8.5 TA Trailer Assembly SCALE: 1:20 SHEET 3 OF 4









PROPRIETARY AND CONFIDENTIAL

THE INFORMATION CONTAINED IN THIS DRAWING IS THE SOLE PROPERTY OF INTECH TRAILERS. ANY REPRODUCTION IN PART OR AS A WHOLE WITHOUT THE WRITTEN PERMISSION OF INTECH TRAILERS IS PROHIBITED.

inTech Trailers NAME DATE DRAWN NjM 5/12/16 CHECKED

ENG APPR.

ALL DIMENSIONS ARE IN INCHES AND ARE NOMINAL. DIMENSIONS ON ACTUAL TRAILER MAY VARY FROM WHAT IS SHOWN ON PRINT BASED ON ACTUAL FRAMING AND TRAILER STRUCTURE. UNLESS NOTED AS CRITICAL

TEMPLATE BTA8.5x20TA **EXTERIOR SIDES**

DWG. NO. REV BTA8.5 TA Trailer Assembly SCALE: 1:48 SHEET 4 OF 4