

NAME DATE DRAWN NjM 5/18/16 CHECKED ENG APPR.

ALL DIMENSIONS ARE IN INCHES AND ARE NOMINAL. DIMENSIONS ON ACTUAL TRAILER MAY VARY FROM WHAT IS SHOWN ON PRINT BASED ON ACTUAL FRAMING AND TRAILER STRUCTURE. UNLESS NOTED AS CRITICAL

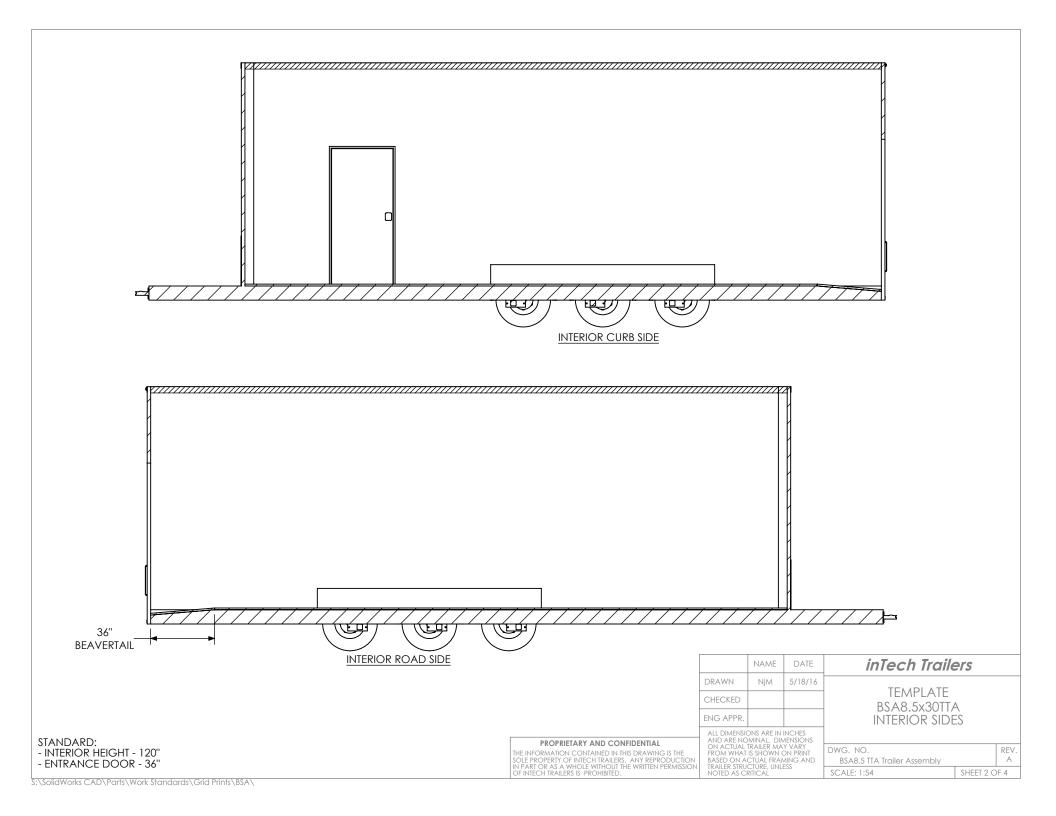
TEMPLATE BSA8.5x30TTA FLOORPLAN


inTech Trailers

DWG. NO. REV BSA8.5 TTA Trailer Assembly SCALE: 1:46 SHEET 1 OF 4

PROPRIETARY AND CONFIDENTIAL

THE INFORMATION CONTAINED IN THIS DRAWING IS THE SOLE PROPERTY OF INTECH TRAILERS. ANY REPRODUCTION IN PART OR AS A WHOLE WITHOUT THE WRITTEN PERMISSION OF INTECH TRAILERS IS PROHIBITED.





INTERIOR FRONT

PROPRIETARY AND CONFIDENTIAL

THE INFORMATION CONTAINED IN THIS DRAWING IS THE SOLE PROPERTY OF INTECH TRAILERS. ANY REPRODUCTION IN PART OR AS A WHOLE WITHOUT THE WRITTEN PERMISSION OF INTECH TRAILERS IS PROHIBITED.

NAME	DATE
NjM	5/18/16

ALL DIMENSIONS ARE IN INCHES AND ARE NOMINAL, DIMENSIONS ON ACTUAL TRAILER MAY VARY FROM WHAT IS SHOWN ON PRINT BASED ON ACTUAL FRAMING AND TRAILER STRUCTURE, UNLESS NOTED AS CRITICAL

inTech Trailers

TEMPLATE BSA8.5x30TTA INTERIOR FRONT

DWG, NO.

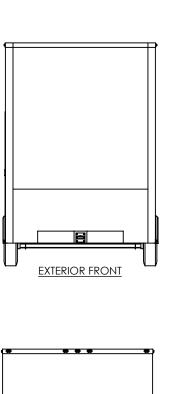
BSA8.5 TTA Trailer Assembly

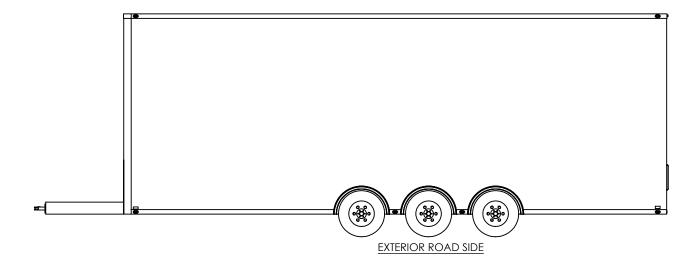
SCALE: 1:25

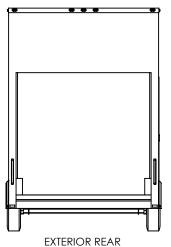
REV
A

SCALE: 1:25

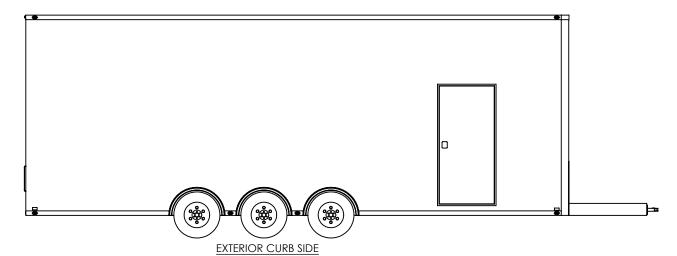
SHEET 3 OF 4











PROPRIETARY AND CONFIDENTIAL THE INFORMATION CONTAINED IN THIS DRAWING IS THE SOLE PROPERTY OF INTECH TRAILERS. ANY REPRODUCTION IN PART OR AS A WHOLE WITHOUT THE WRITTEN PERMISSION OF INTECH TRAILERS IS PROHIBITED.

NAME DATE DRAWN NjM 5/18/16 CHECKED ENG APPR.

ALL DIMENSIONS ARE IN INCHES AND ARE NOMINAL. DIMENSIONS ON ACTUAL TRAILER MAY VARY FROM WHAT IS SHOWN ON PRINT BASED ON ACTUAL FRAMING AND TRAILER STRUCTURE. UNLESS NOTED AS CRITICAL

inTech Trailers **TEMPLATE** BSA8.5x30TTA **EXTERIOR SIDES**

DWG. NO. REV BSA8.5 TTA Trailer Assembly SCALE: 1:64 SHEET 4 OF 4